Leveling guide for beginners

This game is a leveling game (currently the highest level is 140) and a full PVP game. Let's see how to level up quickly!

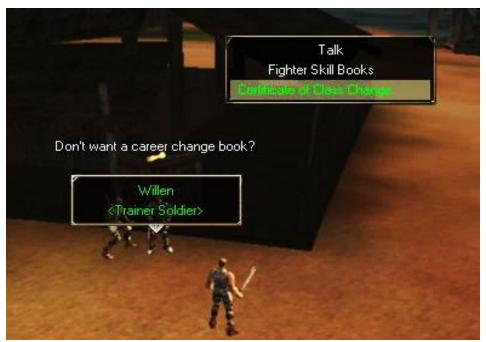
Let's get the starting quest first.



After creating your character and selecting your favorite class, go receive the **BuffGM** quest from the NPC **GM Buff** in front of your hometown (Aldia). This quest will temporarily strengthen you for 2 hours, you can return to receive again when effect disappeared.

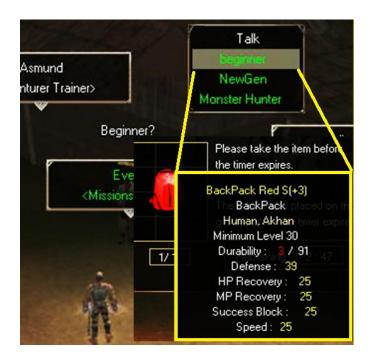
P.S. This quest can only be accepted from levels 1-120. Accept it and go out to fight with monsters!

Don't forget to change classes.



When reaching level 10 you should return to your trainer to change classes and receive the **Cerificate of Class Change** quest. If succeed, you will receive some good items to equip to make leveling up easier. Wow!

Beginner Quest



For beginners, We would like to recommend accepting this quest as well. If succeed, you will not only receive EXP but also get a cool backpack. This will help in leveling up in the early stages. very well You can accept this quest at the **NPC Event** located in the trainer zone.

Go out into the wide world on the Grand Coast!



Press **M** to bring up the large map and tap the "Monsters" label to show the levels of the various monsters. Wherever things go, go there. These monsters are in groups with a boss, which makes us level up quickly (if you don't die first). In this first map, you may rise level up to 100, But it must be quite tight. Or if you like taking risks, try going to map 2 by buying a teleport scroll from the miscellaneous shop for warp to the city of Tessetio and talk with NPC to change map to Caernarvon map. You must be level 60+ to access this map first. Be careful here. Besides there are a lot of monsters. The heels are equally numerous.

Get back to receive LevelUp80 quest!



Before going anywhere far Don't forget, if you reach level 80, come back and accept the **LevelUp80** quest at the trainer to receive the cool one armor. Then you can go back to fighting.

Adventure into the really wide world Caernaryon!



When your level alomost to 100, you should move to experience the new world on the Caernarvon map, which is considered brutal with both monsters and enymies. High-level items drop here too. Press M and see the monster's level color. Then let's go out and fight!!

Newbies should know Activity schedule!

Opentime	Monday	Tuesday	Wednesday	Thursday	Friday	Saturday	Sunday
03.00 - 04.00						Dungeon Treasure box	Dungeon Treasure box
04.00 - 06.00	ExpDropx2						
09.00 - 11.00						ExpDropx2	ExpDropx2
12.00 - 13.00	ExpDropx2	ExpDropx2	ExpDropx2	ExpDropx2	ExpDropx2	Dungeon Treasure box	Dungeon Treasure box
13.30 - 14.00						Battle Point	Battle Point
14.00 - 16.00						ExpDropx2	ExpDropx2
18.00 - 19.00						ExpDropx2	ExpDropx2
19.00 - 19.30	Dungeon Treasure box						
19.30 - 21.00	ExpDropx2						
21.00 - 21.59	Battle Point	Statue WAR	Battle Lohan	Statue WAR	Statue WAR	Battle Lohan	Statue WAR
21.50 - 22.00							PVP
22.05 - 22.35	Dungeon Treasure box						
22.35 - 23.59	ExpDropx2						

In this server, there will be event periods such as EXP and Drop X2, battle periods, and dungeon periods. Especially during the EXP multiplication time, you have to rush to level up as much as possible. These times can be seen from the table above. Oh, now the times that are received It won't drop money or items, you'll only get EXP, and quests won't run either. (The number of monsters to be defeated will not increase.)

Leveling in Dungeon!

Many beginners may not know that this dungeon is a treasure trove of EXP. Whether it's going in to do missions (quests) or leveling up with monsters there, you get very high EXP. As of now, the dungeon has 2 rooms, Dungoen1 and Dungeon 2, according to low and high levels. and open for a period of time You can also see from the activity schedule. Anyway, don't forget to try and experience it.

Daily quest is matter!

There are also daily quests that can be completed when your level increases as follows.

NewGen: This quest can be done as a party. (If you can't attack the monster yourself) But if you're going solo, it's recommended to do it at level 100+, it won't be very difficult. If successful, you will receive 10% EXP, Medal Points, 1M Money, and a Speed Buff.

Caernaryon: This quest can be done as a party. If going solo, level 120 or higher is recommended and should have good items too. Wear it because the monsters are brutal. If successful, you will receive 10% EXP, Medal points, Fame points, and Red Bacon.

MonsterHunter: This quest can only be done alone. Must hunt mini-bosses with blue names as required by the quest. Some are weak, some are strong. You should have good weapons. Wearing it will save you a lot of time. If successful, you will receive 10% EXP, Medal points, Fame, a capsule bag, and buffs with a cool nickname. To decorate the prestige

Did you know that these daily quests, if completed normally, will only give you 10% EXP? But if you send the quest during EXP X2 time you will receive 20% of each quest!, This will make leveling up even easier. The daily quests will be reset between 9:01 PM and 10:00 PM. You must online character who has completed the quest for resetting, and will be able to accept new quests again after 10:00 p.m.

Rewards for leveling up in each stage


Beginners, let's go look at what stages you can level up as follows.

Lv. 2 get +Defense buff	Lv. 60 get Gift Box (Medium)
Lv. 5 get +Attack buff	Lv. 70 get Gift Box (Medium)
Lv. 10 get VIP 60 mins. + Bacon	Lv. 80 get Gift Box (Medium)
Lv. 15 get Speed buff	Lv. 90 get Gift Box (Large)
Lv. 20 get Potion of Attack and Defense	Lv. 100 get Gift Box (Large)
Lv. 30 get Small Gift Box	Lv. 120 get Cape freedom Lite
Lv. 40 get Helm , Gift Box (Small)	Lv. 130 get Talisman x2
Lv. 50 get Gift Box (Small)	Lv. 140 get Talisman x3

It's a must have!

Honestly, leveling up on this server isn't as difficult as before. But if you're a beginner, you'll be able to level up faster. And it's more convenient to rely on these things. which are available on the web. This is support the server to keep it open for a long time.

Basic Sword: Also known as the Web Sword, it will help players defeat monsters more easily because the sword specs are cool. Can be worn when the player is level 50. Can be worn by every class and can be used even at max level. But there are some limitations such as Cannot be bought or sold, cannot be traded, cannot be combined, for personal use only.



VIP Orb: It will help players have an increased drop rate and exp 100% and will also enable the Bot function for ease of playing. There will be several price levels to choose: 1 day, 3 days, 7 days, which will be effected only when the character is online.

บลทกด B

Auto Potion Slot8(hp<80%) slot9 slot0</p>

คุณสามารถชายโลเพมลงตรง นี

Switch slot1 .2

Auto Bot

Auto AttackAuto Skill slot 1 Only

Auto Use Repair item
No Drop Equipment
Die Auto ExitGame 3 mins

AutoLeat Gold

Holy Orb of EXP: This is an orb that will help you level up even faster. It will increase the EXP rate by 50%. If you use the event period EXP x2, it will be doubled. It's a must-have item if you want to get to level quickly.

There are many other things in the web shop that help level up smoothly, such as different colored potions, etc.